

Travelling to ILFORD Photo / HARMAN technology – Mobberley site

Please note that we do not sell any products directly from the Mobberley site.

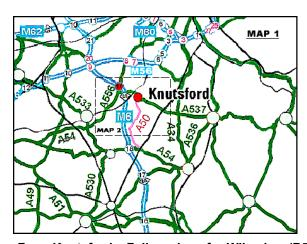
All visitors by appointment only.

Post codes

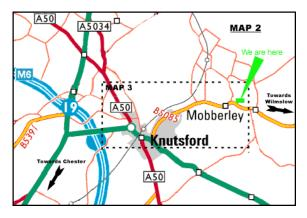
HGV's please use WA16 7GJ Other visitors please use WA16 7JL

By Road

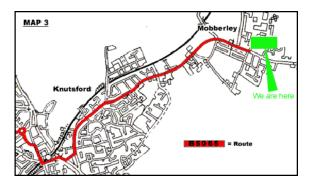
From M6 (North and South) Junction 19, take the A556 towards Chester (MAP 1) Turn left at the first set of traffic lights on to the A5033 towards Knutsford (MAP 2)



From Knutsford – Follow signs for Wilmslow (B5085) (MAP 3)



The entrance to the site is on the left hand side in Mobberley village, about 1 mile from Knutsford



By Rail

London / Manchester line: Leave train at Wilmslow Chester / Manchester line: Leave train at Knutsford

Both train stations are a short Taxi ride away from the site

By Air

The site is about 20 minutes by Taxi from Manchester International Airport, which is well served with both domestic and international flights.